MAPR-001011-850S00



Avionics Pulsed Power Transistor 850W, 1025-1150 MHz, 10µs Pulse, 1% Duty

Rev. V1

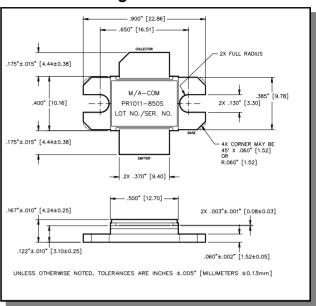
Features

- NPN silicon microwave power transistors
- Common base configuration
- · Broadband Class C operation
- · High efficiency inter-digitized geometry
- · Diffused emitter ballasting resistors
- Gold metallization system
- · Internal input and output impedance matching
- Hermetic metal/ceramic package
- RoHS compliant

Absolute Maximum Ratings at 25°C

Parameter	Symbol	Rating	Units
Collector-Emitter Voltage	V_{CES}	80	V
Emitter-Base Voltage	V_{EBO}	3.0	V
Collector Current (Peak)	Ic	250	Α
Power Dissipation @ +25°C	P _{TOT}	11.6	kW
Storage Temperature	T_{STG}	-65 to +200	°C
Junction Temperature	T_J	200	°C

Outline Drawing



Electrical Specifications: $T_C = 25 \pm 5^{\circ}C$ (Room Ambient)

Parameter	Test Conditions	Frequency	Symbol	Min	Max	Units
Collector-Emitter Breakdown Voltage	I _C = 250mA		BV_CES	80	-	V
Collector-Emitter Leakage Current	V _{CE} = 50V		I _{CES}	-	30	mA
Thermal Resistance	Vcc=50V, Pout=850W	F = 1025, 1090, 1150 MHz	R _{TH(JC)}	-	0.015	°C/W
Input Power	Vcc=50V, Pout=850W	F = 1025, 1090, 1150 MHz	P _{IN}	-	141	W
Power Gain	Vcc=50V, Pout=850W	F = 1025, 1090, 1150 MHz	G_P	7.8	-	dB
Collector Efficiency	Vcc=50V, Pout=850W	F = 1025, 1090, 1150 MHz	ης	42	-	%
Input Return Loss	Vcc=50V, Pout=850W	F = 1025, 1090, 1150 MHz	RL	-	-9	dB
Load Mismatch Tolerance	Vcc=50V, Pout=850W	F = 1025 MHz	VSWR-T	-	5:1	-
Load Mismatch Stability *	Vcc=50V, Pout=850W	F = 1025, 1090, 1150 MHz	VSWR-S	-	1.5:1	-

^{*} All spurious signals shall be < -60dBc below carrier, except F = Fo $\pm \frac{1}{2}$ Fo shall be < -40dBc



Avionics Pulsed Power Transistor 850W, 1025-1150 MHz, 10µs Pulse, 1% Duty

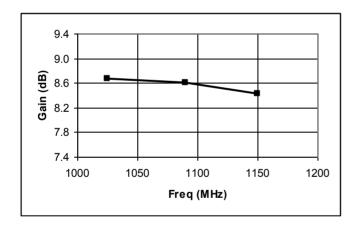
Rev. V1

Typical RF Performance

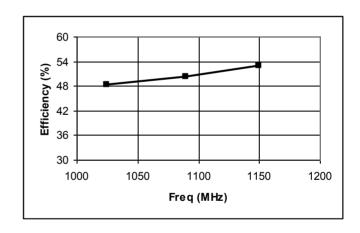
Freq.	Pin	Pout	Gain	∆Gain	lc	Eff	RL	VSWR-S	VSWR-T (5:1)	P1dB Overdrive	
(MHz)	(W)	(W)	(dB)	(dB)	(A)	(%)	(dB)	(1.5:1)		Pout	Δ Ρο
1025	116	850	8.67	-	35.3	48.2	-18.3	S	Р	974	0.59
1090	117	850	8.61	-	33.9	50.3	-16.3	S	-	1014	0.76
1150	112	850	8.42	0.25	32.1	53.0	-21.1	S	-	997	0.69

Note: ΔPo(dB) is the difference between Pout at 1dB overdrive and Pout at Pout=850W.

Gain vs. Frequency



Collector Efficiency vs. Frequency

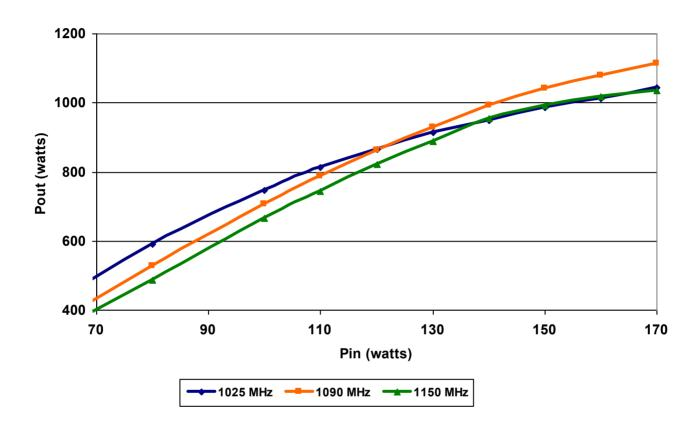




Avionics Pulsed Power Transistor 850W, 1025-1150 MHz, 10µs Pulse, 1% Duty

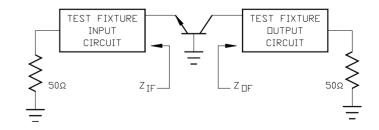
Rev. V1

RF Power Transfer Curve (Output Power)



Broadband Test Fixture Impedance

F (MHz)	Z _{IF} (Ω)	Z _{OF} (Ω)		
1025	1.7 - j1.8	0.8 - j1.3		
1090	1.4 - j1.2	0.8 - j1.0		
1150	1.3 - j0.7	0.8 - j0.8		

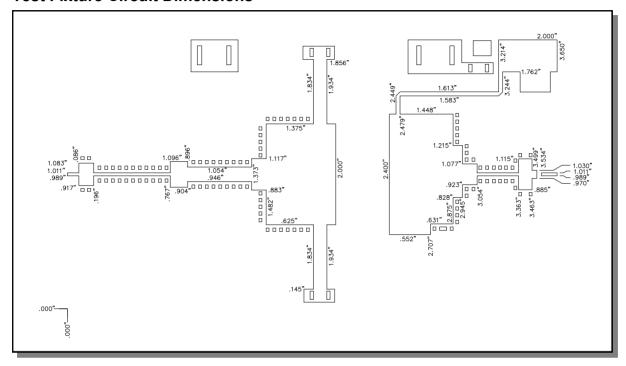




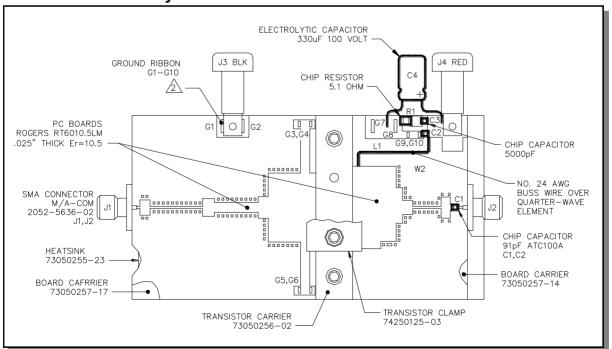
Avionics Pulsed Power Transistor 850W, 1025-1150 MHz, 10µs Pulse, 1% Duty

Rev. V1

Test Fixture Circuit Dimensions



Test Fixture Assembly



MAPR-001011-850S00



Avionics Pulsed Power Transistor 850W, 1025-1150 MHz, 10µs Pulse, 1% Duty

Rev. V1

M/A-COM Technology Solutions Inc. All rights reserved.

Information in this document is provided in connection with M/A-COM Technology Solutions Inc ("MACOM") products. These materials are provided by MACOM as a service to its customers and may be used for informational purposes only. Except as provided in MACOM's Terms and Conditions of Sale for such products or in any separate agreement related to this document, MACOM assumes no liability whatsoever. MACOM assumes no responsibility for errors or omissions in these materials. MACOM may make changes to specifications and product descriptions at any time, without notice. MACOM makes no commitment to update the information and shall have no responsibility whatsoever for conflicts or incompatibilities arising from future changes to its specifications and product descriptions. No license, express or implied, by estoppels or otherwise, to any intellectual property rights is granted by this document.

THESE MATERIALS ARE PROVIDED "AS IS" WITHOUT WARRANTY OF ANY KIND, EITHER EXPRESS OR IMPLIED, RELATING TO SALE AND/OR USE OF MACOM PRODUCTS INCLUDING LIABILITY OR WARRANTIES RELATING TO FITNESS FOR A PARTICULAR PURPOSE, CONSEQUENTIAL OR INCIDENTAL DAMAGES, MERCHANTABILITY, OR INFRINGEMENT OF ANY PATENT, COPYRIGHT OR OTHER INTELLECTUAL PROPERTY RIGHT. MACOM FURTHER DOES NOT WARRANT THE ACCURACY OR COMPLETENESS OF THE INFORMATION, TEXT, GRAPHICS OR OTHER ITEMS CONTAINED WITHIN THESE MATERIALS. MACOM SHALL NOT BE LIABLE FOR ANY SPECIAL, INDIRECT, INCIDENTAL, OR CONSEQUENTIAL DAMAGES, INCLUDING WITHOUT LIMITATION, LOST REVENUES OR LOST PROFITS, WHICH MAY RESULT FROM THE USE OF THESE MATERIALS.

MACOM products are not intended for use in medical, lifesaving or life sustaining applications. MACOM customers using or selling MACOM products for use in such applications do so at their own risk and agree to fully indemnify MACOM for any damages resulting from such improper use or sale.